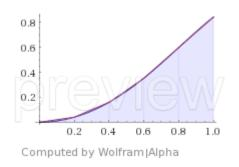
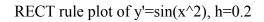
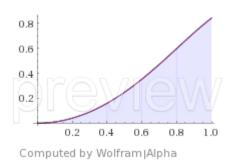


## 10-digit integral of $sin(x^2)$



TRAP rule plot of y'=sin(x^2), h=0.2





## SIMP rule plot of y'=sin(x^2), h=0.2