Newcomb, Benford, Pareto, Heaps, and Zipf Are arbitrary numbers random?

Nelson H. F. Beebe

Research Professor University of Utah Department of Mathematics, 110 LCB 155 S 1400 E RM 233 Salt Lake City, UT 84112-0090 USA

Email: beebe@math.utah.edu, beebe@acm.org, beebe@computer.org (Internet) WWW URL: http://www.math.utah.edu/~beebe Telephone: +1 801 581 5254 FAX: +1 801 581 4148

20 February 2013


Simulations usually need a source of numeric data, and random values are sometimes a suitable source.

However, random numbers may conform to different distributions: uniform, normal, exponential, logarithmic, Poisson, ...

The key question is:

Do numbers in real data match a uniform distribution?

A negative answer



Simon Newcomb (1835–1909) Canadian / American astronomer, mathematician, economist, linguist, mountaineer Note on the frequency of use of the different digits in natural numbers, American Journal of Mathematics, 4(1-4) 39-40 (1881). The short note begins: That the ten digits do not occur with equal frequency must be evident to any one making much use of logarithmic tables, and noticing how much faster the first pages wear out than the last ones.

[Newcomb was a co-founder of the American Astronomical Society, and its first President (1899–1904).]

Consider the integers from, say, 100 to 999. There are 100 in [100, 199], 100 more in [200, 299], and so on up to the last 100 in [900, 999].

We conclude that for random numbers from a uniform distribution:

leading digits have equal likelihood.

There are nine such digits, 1, 2, ..., 9, so their probabilities are $1/9 \approx 0.111$.

The law of probability of the occurrence of numbers is such that all mantissæ of their logarithms are equally probable.

digit	first	second
0		0.1197
1	0.3010	0.1139
2	0.1761	0.1088
3	0.1249	0.1043
4	0.0969	0.1003
5	0.0792	0.0967
6	0.0669	0.0934
7	0.0580	0.0904
8	0.0512	0.0876
9	0.0458	0.0850

In the case of the third figure the probability will be nearly the same for each digit, and for the fourth and following ones the difference will be inappreciable.

Nelson H. F. Beebe (University of Utah)

It is curious to remark that this law would enable us to decide whether a large collection of independent numerical results were composed of natural numbers or logarithms.

Then Newcomb's work was forgotten for 57 years...

Benford's rediscovery



American physicist **Frank Benford** (1883–1948), in **The Law of Anomalous Numbers**, Proceedings of the American Philosophical Society, **78**(4) 551–572, March (1938), perhaps unaware of Newcomb's work (but he mentions the *dirty pages* phenomenon), rediscovered the same curiosity.

Benford's paper was noticed, and the law is named after him.

[photograph ca. 1912, age 29]

Nelson H. F. Beebe (University of Utah)

Benford illustrated the phenomenon with a great variety of data:

river (drainage?) areas land area US population physical constants newspaper items specific heats pressure lost in air flow H.P. lost in air flow drainage atomic & molecular weights house numbers

 $1/n, \sqrt{n}$ design data generators Reader's Digest cost data for concrete X-ray volts American League baseball (1936) black-body radiation AMS street addresses n^1 , n^2 , n^3 , ..., n!death rates river drainage rates

He gave frequency data for each, and a cumulative report with first-digit frequencies: 0.306, 0.185, 0.124, 0.094, 0.080, 0.064, 0.051, 0.049, and 0.047.

Nelson H. F. Beebe (University of Utah)

Benford gave much more data, and provided more mathematical arguments, in support of his Law of Anomalous Numbers, than Newcomb did in 1881.

Benford's paper was published in 1938 in a journal of rather limited circulation and not usually read by mathematicians. It so happened that it was immediately followed in the same issue by a physics paper which became of some importance for secret nuclear work during World War II. That is why Benford's paper caught the attention of physicists in the early 1940's and was much discussed.

Jonothan L. Logan and Samuel A. Goudsmit, The First Digit Phenomenon, Proceedings of the American Philosophical Society, **122**(4) 193–197, 18 August (1978).

Boring and Raimi uncover Newcomb's work

Newcomb is briefly cited by Edwin G. Boring, **The Logic of the Normal Law of Error in Mental Measurement**, The American Journal of Psychology, **31**(1) 1–33 (1920), but only about randomness of digits in transcendental numbers.

Newcomb's work seems to have been uncovered next by Ralph A. Raimi, **The first digit problem**, American Mathematical Monthly, **83**(7) 521–538, August 1976, 95 years later. Raimi wrote:

This assertion, whatever it may mean, will be called Benford's Law because it has been thought by many writers to have originated with the General Electric Company physicist Frank Benford. ... There is ample precedent for naming laws and theorems for persons other than their discoverers, else half of analysis would be named after Euler. Besides, even Newcomb implied that the observation giving rise to the Benford law was an old one in his day. One would hate to change the name of the law now only to find later that another change was called for.

Benford's Law for first digits

The frequency of the first digit [in measured data] follows closely the logarithmic relation:

$$F_{a} = \log_{10}(\frac{a+1}{a}), \qquad Benford's \text{ original}, \\ = \log_{10}(1+1/a), \qquad modern \text{ form.}$$

Here, *a* is a *nonzero* leading decimal digit 1, 2, ..., 9. Benford's leading-digit frequencies are *identical* to those in Newcomb's table: 0.301, 0.176, 0.125, 0.097, 0.079, 0.067, 0.058, 0.051, and 0.046. The partial sums produce cumulative frequencies given by

$$C_{a} = \log_{10}(1+a)$$

with these approximate values: 0.301, 0.477, 0.602, 0.699, 0.778, 0.845, 0.903, 0.954, and 1. Thus, 60% start with 1, 2, or 3.

For a number beginning with decimal digits $ab \cdots$

$$F_b = \frac{\log_{10}(\frac{ab+1}{ab})}{\log_{10}(\frac{a+1}{a})}$$

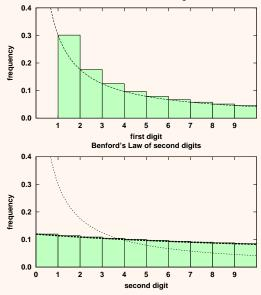
Here, b may be any of 0, 1, 2, ..., 9.

Summed over all possible leading digits, the second-digit frequencies are 0.120, 0.114, 0.109, 0.104, 0.100, 0.097, 0.093, 0.090, 0.088, and 0.085.

In some cases, second-digit data have proved more useful than first-digit data, and have been used for examining election results for evidence of fraud (e.g., Argentina, Germany, Iran, Puerto Rico, USA, Venezuela).

Benford's Law pictorially

Benford's Law of first digits



Nelson H. F. Beebe (University of Utah)

Benford's Law

Benford's Law for arbitrary digits

For a number beginning with decimal digits $abc \cdots opq \cdots$,

$$\begin{split} \log(1+x) &\approx (x - x^2/2 + x^3/3 - x^4/4 + \cdots), & \text{Taylor series,} \\ \log_{10}(1+x) &\approx (x - x^2/2 + x^3/3 - x^4/4 + \cdots)/\log(10), \\ F_q &= \frac{\log_{10}(\frac{abc \cdots opq+1}{abc \cdots opq})}{\log_{10}(\frac{abc \cdots opq+1}{abc \cdots opq})} = \frac{\log_{10}(1 + \frac{1}{abc \cdots opq})}{\log_{10}(1 + \frac{1}{abc \cdots op})} \approx \frac{abc \cdots opq}{abc \cdots opq} \\ &\rightarrow 1/10, & \text{for increasing q.} \end{split}$$

For example, if abcdefgh = 12345678, then

$$F_9 = \frac{\log_{10}(\frac{123456789+1}{123456789})}{\log_{10}(\frac{12345678+1}{12345678})} \approx 0.099\,999\,996\,354\,\dots$$

Thus, after the first few leading digits, there is little difference in digit frequencies.

Computational note: use log1p(x) instead of log(1 + x).

Nelson H. F. Beebe (University of Utah)

Consider a company with \$1,000,000 revenues:

- Leading digit of 1: income increases by 100% to \$2,000,000.
- Leading digit of 2: income increases by 50% to \$3,000,000.
- Leading digit of 3: income increases by 33% to \$4,000,000.
- Leading digit of 4: income increases by 25% to \$5,000,000.
- . . .
- Leading digit of 9: income increases by 11% to \$10,000,000.

Suggestion: If percentage growth is roughly constant, then smaller leading digits should be more common.

Growth is more likely to be *geometric* than *arithmetic*. Frequencies decrease [0.353, 0.177, 0.118, 0.088, 0.071, 0.059, 0.050, 0.044, and 0.039] but do not match Benford's Law.

Benford's Law: two observations

Benford's 'law of first digits' has a history over very many decades and has produced a literature which is remarkable in that it shows a lack of understanding that the law is fundamental and general rather than specific to the properties of a particular data set.

B. K. Jones, Logarithmic distributions in reliability analysis, *Microelectronics Reliability* **42**(4–5) 779–786 (2002).

Wallace (2002) suggests that if the mean of a particular set of numbers is larger than the median and the skewness value is positive, the data set likely follows a Benford distribution. It follows that the larger the ratio of the mean divided by the median, the more closely the set will follow Benford's Law. C. Durtschi et al, The Effective Use of Benford's Law to Assist in Detecting Fraud in Accounting Data, Journal of Forensic Accounting 5(1) 17–34 (2004). If distributions are selected at random (in any "unbiased way") and random samples are take from these distributions, then the significant-digit frequencies of the combined sample will converge to Benford's distribution, even though the individual distributions selected may not closely follow the law.

Theodore P. Hill, The First Digit Phenomenon, American Scientist, **86**(4) 358–363 July / August (1998).

Benford's Law in other number bases

If Benford's Law holds for decimal numbers, then it also holds for other number bases, provided that those bases are not huge. Just change 10 to the base b in the logarithms in the digit-frequency formulas. For example,

Digit	0	1	2	3	4	5	6	7		
							Base	b=2		
F _a F _b		1.000								
Fb	0.585	0.415								
							Base	b = 4		
Fa		0.500	0.292	0.208						
F _a F _b	0.304	0.261	0.230	0.206						
							Base <i>b</i> = 8			
Fa		0.333	0.195	0.138	0.107	0.088	0.074	0.064		
F _a F _b	0.151	0.141	0.133	0.126	0.120	0.115	0.110	0.105		

See **Theodore Hill**, **Base-invariance implies Benford's Law**, Proceedings of the American Mathematical Society **123**(3) 887–895, March 1995.

Nelson H. F. Beebe (University of Utah)

Benford's Law observed in real data

Digit	0	1	2	3	4	5	6	7	8	9	
	1990 US Census data (5148 values)										
Fa		0.298	0.215	0.113	0.082	0.098	0.056	0.055	0.034	0.049	
F _b	0.166	0.090	0.096	0.081	0.100	0.122	0.076	0.073	0.066	0.130	
	Atomic weights (110 values)										
Fa		0.391	0.309	0.045	0.036	0.055	0.036	0.036	0.036	0.055	
F _b	0.173	0.045	0.109	0.100	0.145	0.145	0.055	0.055	0.091	0.082	
	Country areas (1505 values)										
Fa		0.312	0.275	0.100	0.067	0.058	0.062	0.046	0.029	0.050	
F _b	0.167	0.221	0.092	0.092	0.062	0.067	0.075	0.067	0.083	0.075	
	Country population (163 values)										
Fa		0.301	0.202	0.092	0.135	0.055	0.067	0.055	0.037	0.055	
F _b	0.147	0.153	0.110	0.098	0.098	0.123	0.086	0.043	0.049	0.092	
	Infant mortality (208 values)										
Fa		0.361	0.293	0.043	0.072	0.062	0.087	0.038	0.014	0.029	
F _b	0.303	0.139	0.077	0.058	0.077	0.077	0.106	0.067	0.043	0.053	
				IB	M 201	D annua	al finano	cial rep	ort (612	26 values)	
Fa		0.333	0.160	0.163	0.086	0.068	0.053	0.047	0.045	0.046	
F _b	0.172	0.169	0.096	0.084	0.085	0.095	0.079	0.074	0.079	0.068	
Fibonacci numbers: $f(n) = f(n-1) + f(n-2)$; $f(2) = f(1) = 1$ (9994 values)											
Fa		0.301	0.176	0.125	0.097	0.079	0.067	0.058	0.051	0.046	
F _b	0.120	0.114	0.109	0.105	0.100	0.097	0.094	0.090	0.088	0.085	

Nelson H. F. Beebe (University of Utah)

When does Benford's Law apply?

Despite 130+ years since Newcomb's discovery, the mathematical conditions for, and derivation of, Benford's Law remain unsettled: see Arno Berger and Theodore P. Hill, **Benford's law strikes back: no simple explanation in sight for mathematical gem**, The Mathematical Intelligencer, **33**(1) 85–91 (2011).

There is general agreement that the law applies to numbers whose distribution is **scale invariant**: if changing units of measure leaves the number distribution unchanged, then Benford's Law holds.

[Roger S. Pinkham, **On the Distribution of First Significant Digits**, Annals of Mathematical Statistics, **32**(4) 1223–1230, December (1961)] Thus, we can

- do accounting in dollars, euros, pesos, ruan, rubles, rupees, yen, ...;
- measure distances in metric or nonmetric units;
- measure areas in square furlongs, or square parsecs, or ...;
- count people, couples, families, arms, fingers, toes,

When does Benford's Law apply? [continued]

The numbers in many mathematical sequences and physical distributions obey Benford's Law exactly, or at least closely, including:

- geometric sequences, and asymptotically-geometric sequences, like the Fibonacci numbers (1, 1, 2, 3, 5, 8, 13, 21, 34, 55, 89, 144, ...), and also the Lucas numbers (2, 1, 3, 4, 7, 11, 18, 29, 47, 76, ...) which obey L(n) = L(n-1) + L(n-2), with L(0) = 2 and L(1) = 1;
- iterations like $x \leftarrow 3x + 1$, starting with x = random number,
- powers of integers;
- logarithms of uniformly-distributed random numbers;
- prime numbers;
- reciprocals of all of the above;
- reciprocals of Riemann zeta function zeros;
- finite-state Markov chains;
- Boltzmann–Gibbs and Fermi–Dirac distributions (approximate), and Bose–Einstein distributions (exact).

Sequences for which Benford's Law does not hold include:

- arithmetic sequences.
- random numbers from most common distributions;
- digit subsets of irrational and transcendental numbers;
- US telephone numbers (limited prefixes, leading digit never 1, last four digits all used);
- bounded sequences with restricted leading digits (hours of day; days of week, month, or year; house numbers; human ages (and heights and weights); ...)

Where do Benford's Law publications appear?

About 820 publications are listed in

http://www.math.utah.edu/pub/tex/bib/benfords-law.html
and about 740 are at

http://www.benfordonline.net/

Benford's Law articles appear in almost 350 journals in these fields:

accounting aerobiology auditing astronomy bible studies biology botany business chaos theory chemistry computer science conflict resolution criminology demographics drug design

earthquake detection economics electoral studies engineering finance forensics gambling geography geophysics human resources imaging science library science marketing mathematics

medicine networking neuroscience nuclear engineering nuclear science operations research physics probability psychology signal processing simulation statistics stock-market trading volcanology

Fraud and deception are common when money or politics are involved. However, many who practice in that area are unaware of Benford's Law. Their cooked data may differ sufficiently from the distribution predicted by Benford's Law that their crimes can be detected.

Several tax authorities now use Benford's Law tests in their auditing software to find tax cheats.

Fraud in numerical research data is sometimes suspected, and Benford's Law may help detect it: see John P. A. Ioannidis, **Why Most Published Research Findings Are False**, PLoS Medicine, **2**(8) 696–701, August (2005).

However, be sure first that Benford's Law is applicable, and that your statistics are good: see Andreas Diekmann and Ben Jann, **Benford's Law and Fraud Detection: Facts and Legends**, German Economic Review, **11**(3) 397–401, August (2010).

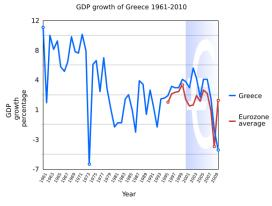
A simple test of fraud

A 200-coin-flips experiment should produce six consecutive heads or tails with high probability, but few humans would generate such data.

hoc> for (k = 1; k <= 200; ++k) printf("%d", randint(0,1))
Three experiments produce (with zeros changed to dots):</pre>

11111.111111111....1..111111.1.11..11...1...1...1...1. .11....1111.11.111.11.11.1...1.11111.111..11...1 .1.1111...1.111.111.111.11..1..1..1..111.11.11.111...11

Benford's Law and the 2011 Greek debt crisis



World Bank and Eurostat

See Bernhard Rauch et al., Fact and Fiction in EU-Governmental Economic Data, German Economic Review **12**(3) 243–255, August 2011, and Hans Christian Müller, How an arcane statistical law could have prevented the Greek disaster :

http://economicsintelligence.com/2011/07/28/

Nelson H. F. Beebe (University of Utah)

Benford's Law

20 February 2013 26 / 35

If a simulation involves dimensioned data whose distribution should be scale invariant, then generate starting values from

10(random number uniform on [a, b])

Benford's Law has received wide interest and applications, but not all data conform to it. We look briefly at four other important distributions that model real-world data.

Stigler's Law

In unpublished notes of 1945, and first presented at a 1975 talk at the University of Chicago, **George J. Stigler** (1982 Sveriges Riksbank Prize in Economic Sciences in Memory of Alfred Nobel) proposed an alternative distribution of leading digits arising from a more complex formula:

$$F_d = \frac{1}{9}(d\ln(d) - (d+1)\ln(d+1) + (1 + \frac{10}{9}\ln(10)))$$

	1	2	3	4	5	6	7	8	9
Benford	0.3010	0.1761	0.1249	0.0969	0.0792	0.0669	0.0580	0.0512	0.0458
Stigler	0.2413	0.1832	0.1455	0.1174	0.0950	0.0764	0.0605	0.0465	0.0342

See Joanne Lee, Wendy K. Tam Cho, and George G. Judge, **Stigler's** approach to recovering the distribution of first significant digits in natural data sets, Statistics & Probability Letters, **80**(2) 82–88, 15 January (2010).

Pareto distribution

Italian economist and mathematician Vilfredo Federico Pareto (1848–1923) introduced the 80–20 rule in economics (80% of the wealth is owned by 20% of the people, which was true at the time in Italy, and found to be similar in other countries).

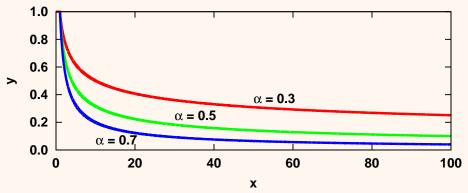
He developed the **Pareto distribution**, in which a random variable X has the property that the probability that it is greater than some number x is given by

$$\Pr(X > x) = \begin{cases} (x_m/x)^{\alpha}, & \text{for } x_m \leq x, \\ 1, & \text{otherwise.} \end{cases}$$

The positive value x_m is a cutoff, and as $\alpha \to \infty$, the Pareto distribution approaches a *Dirac delta function*, $\delta(x - x_m)$. When this models the distribution of wealth, the exponent α is called the **Pareto index**. Teaser: See online biographies for the relation of Pareto's economic models to the rise of Fascism in Italy in the 1920s.

Pareto distributions pictorially





In 1932, American linguist **George Kingsley Zipf** (1902–1950) developed a rule that has become known as **Zipf's Law**:

If S is some stochastic (random) variable, the probability that S exceeds s is proportional to 1/s.

The variable S might be, for example, the population of a city (small cities are more numerous than large ones). See the December 2011 **National Geographic** for a story on the dramatic growth of large cities around the world.

Zipf's Law is a special case of the Pareto distribution.

See

```
http://www.nslij-genetics.org/wli/zipf/
```

for an online bibliography.

In a 1978 book, **Information retrieval, computational and theoretical aspects**, **Harold Stanley Heaps** made an empirical observation from linguistics that the proportion of words from a vocabulary grows exponentially with the number of words in the text of documents:

$$V_R(n) = K n^{\beta}.$$

Here, *n* is the text size, and *K* and β are empirical parameters, and for human languages, $\beta \approx 0.4$ to 0.6.

Conclusion: if $\beta < 1$, then increasing *n* (taking larger and larger samples of text) results in diminishing returns. It is hard to find large enough text samples that include all, or even most, of the words in the vocabulary.

Consider what **Heaps' Law** means for Web searches and for database retrievals . . .

Many of the important papers on the distributions presented in this talk can be found in

http://www.math.utah.edu/pub/tex/bib/benfords-law.html

Of particular note is the survey by Mark E. J. Newman, **Power laws**, **Pareto distributions and Zipf's law**, Contemporary Physics, **46**(5) 323–351, September (2005), http://dx.doi.org/10.1080/00107510500052444

Mathematical details about the current state of Benford's Law research are given by Arno Berger and Theodore P. Hill, **A basic theory of Benford's Law**, Probabability Surveys **8** 1–126 (2011), http://dx.doi.org/10.1214/11-PS175

How to learn more [continued]



BENFORD'S LAW

Applications for Forensic Accounting, Auditing, and Fraud Detection

MARK J. NIGRINI, PHD

Nelson H. F. Beebe (University of Utah)

Benford's Law