# Optimal pentamodes for guiding stress

Graeme Milton with Marc Briane, Camar Eddine, Davit Harutyunyan

### Two Problems:

### (1) Concentrating a field into a region.

(2) Shielding a region from fields.

### Sharp corners concentrate fields

How to measure this? Threshold exponents on  $L^{\gamma}$  integrability:

$$\gamma^{-} \equiv \inf_{\gamma} : \int_{B} |\mathbf{E}(\mathbf{x})|^{\gamma} d\mathbf{x} < \infty$$
$$\gamma^{+} \equiv \sup_{\gamma} : \int_{B} |\mathbf{E}(\mathbf{x})|^{\gamma} d\mathbf{x} < \infty$$


B is any Ball containing  $\Omega$ .


Equivalently, given a (possibly disconnected) subregion  $Q\subset \Omega$  of small subvolume |Q| one can maximize or minimize

$$\int_Q |\mathbf{E}(\mathbf{x})|^2 \, d\mathbf{x}$$


and ask how this depends on |Q| asymptotically as  $|Q| \to 0$ 

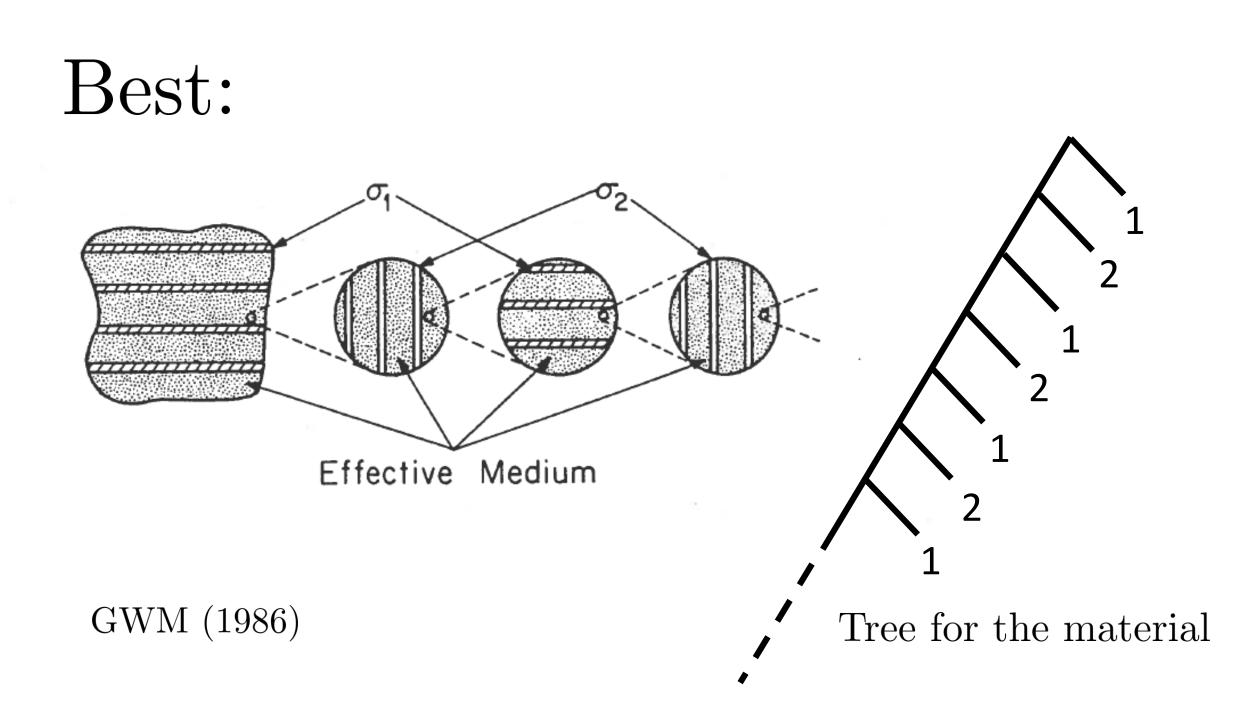
- Two isotropic conductors, conductivities  $\sigma_1$ ,  $\sigma_2$ . Uniform field at infinity
- Some Candidates:











Beauty Contest (GWM, 1986):

12

-4

-12

 $\gamma^{-}-8$ 

Threshold

Exponent

Fig.9. Comparison of threshold exponents for the laminate of Fig.8. ), eqs. (4.13) and (4.18); an array of diamond shaped grains (---), eq. (4.8); a checkerboard of the two components – – – – ), eq. (4.9); and Schulgasser's symmetric material, Conjectured bounds Now Established 50 20 70 100

10 2 5 Conductivity Ratio  $\sigma_1/\sigma_2$ 

7

Proof of this micostructure independent Lower Bound on  $\gamma^+$ : Morrey (1938); Boyarski (1957)

Proof of this microstructure Upper Bound on  $\gamma^{-}$ : Leonetti and Nesi (1997) See Also Faraco (2003)

What about 3d? For a uniform applied field the local field can vanish between the torii, even at finite conductivity ratios

00

0

00.

0.

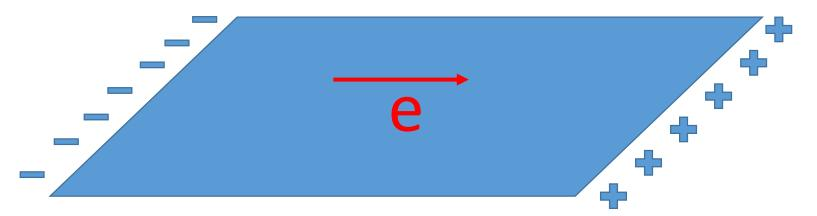
2000

00

It's constantly a surprise to find what properties a composite can exhibit.

One interesting example:

 $\downarrow \downarrow \downarrow \downarrow \downarrow \downarrow \downarrow \downarrow \downarrow \downarrow B$ 



 $\mathbf{F} = q\mathbf{v} \times \mathbf{B}$ 


### Hall Voltage

Non-symmetric conductivity matrix with the antisymmetric part proportional to  ${\bf B}$ 


In elementary physics textbooks one is told that in classical physics the sign of the Hall coefficient tells one the sign of the charge carrier.

However there is a counterexample!

### Geometry suggested by artist Dylon Whyte



A material with cubic symmetry having a Hall Coefficient opposite to that of the constituents (with Marc Briane)



Fooling the HALL EFFECT

Spectroscopy of antihydrogen

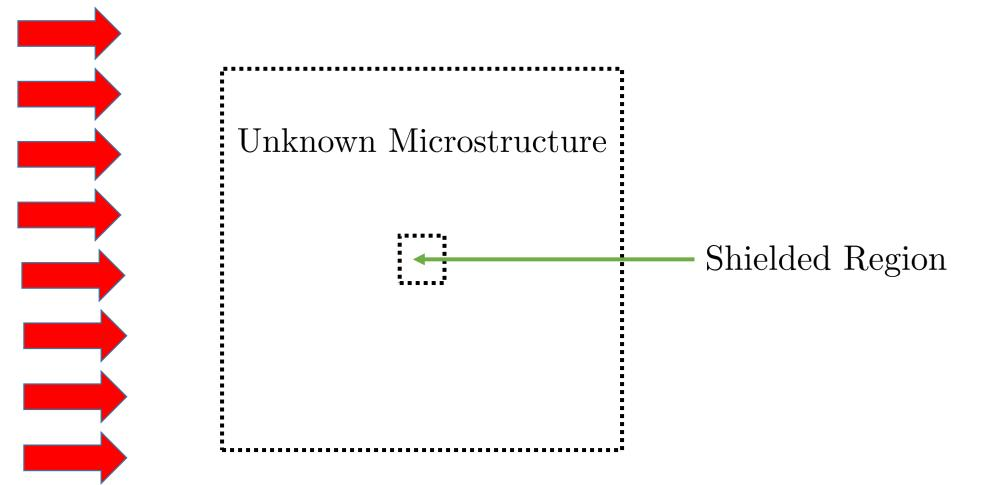
**Boosting diversity in** graduate education

**How Boulder became** a science dity

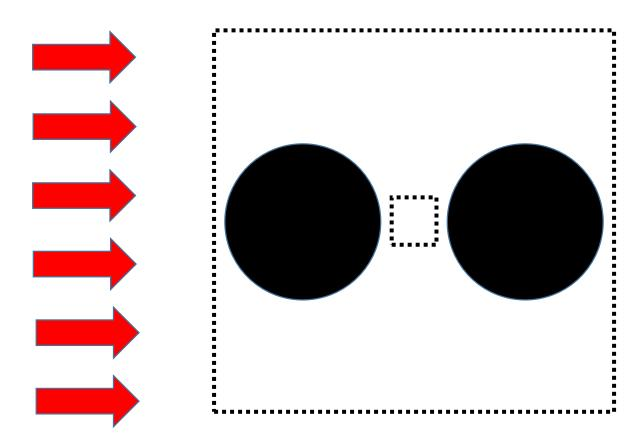
### Experimental Realization of Kern, Kadic, Wegener

Back to the shielding problem:


It seems more reasonable to require that there is no microstructure in the shielded region and that the microstructure is localized in a box.



### Using Disks:

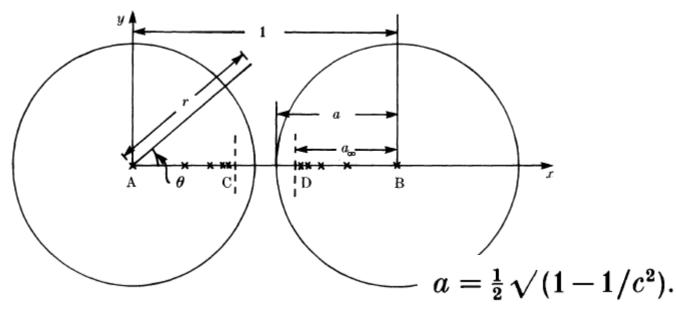


Concentration





Field between two highly conducting disks close to touching



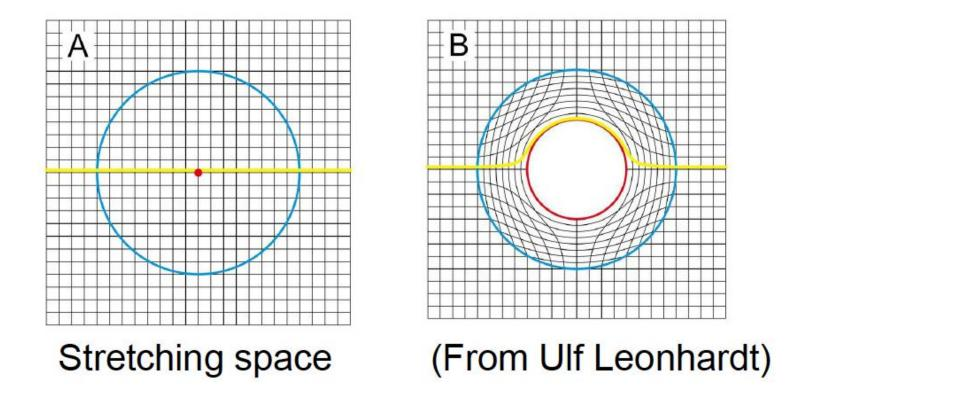
$$\begin{split} \rho_{-}(a^{2}/x) &= -\eta \rho_{+}(x) \\ \eta &= (\sigma - 1)/(\sigma + 1). \\ \rho_{+}(1 - x) &= -\rho_{-}(x), \\ \rho_{-}[a^{2}/(1 - x)] &= \eta \rho_{-}(x) \\ \rho_{-}(x) &= A[(a_{\infty} - x)/(1 - a_{\infty} - x)]^{s} \end{split}$$

$$s = \ln(\eta) / \ln[a_{\infty}/(1-a_{\infty})]$$

McPhedran, Poladian, GWM (1988)

 $B_{1} = \frac{-(c/2)(1-1/c)}{2s \ln (c) + 1 - 2s [\gamma + \psi(1+s)]}.$   $a = \frac{1}{2} \sqrt{(1-1/c^{2})}. \quad a_{\infty} = \frac{1}{2}(1-1/c).$   $\psi: \text{ Psi or Digamma function}$ Rigorous Analysis: Lim and Yu (2015)


#### Could use the transformation based approach of Greenleaf, Lassas, and Uhlmann



Advantages: Works for any external field and creates no disturbance

Disadvantages: Requires extreme conductivities, and if one truncates the solution there is no reason to expect it is optimal.

### Or Maybe?

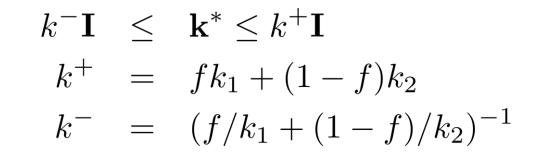


Seems like we are just guessing. Is there a more systematic approach, at least in the case where we use just 2 conducting materials, and we are seeking shielding or concentration for just one applied field?

Possible (average heat current,  $\mathbf{q}^0$ , average temperature gradient,  $\mathbf{e}^0$ ) pairs in a two phase conducting composite (Raitum, 1978).

$$\nabla \cdot \mathbf{q} = 0, \quad \mathbf{q}(\mathbf{x}) = k(\mathbf{x})\mathbf{e}(\mathbf{x}), \quad \mathbf{e} = -\nabla T$$
  
 $\mathbf{q}, \mathbf{e} \text{ periodic}, \langle \mathbf{q} \rangle = \mathbf{q}^0, \quad \langle \mathbf{e} \rangle = \mathbf{e}^0,$ 

Follows from the Wiener bounds:

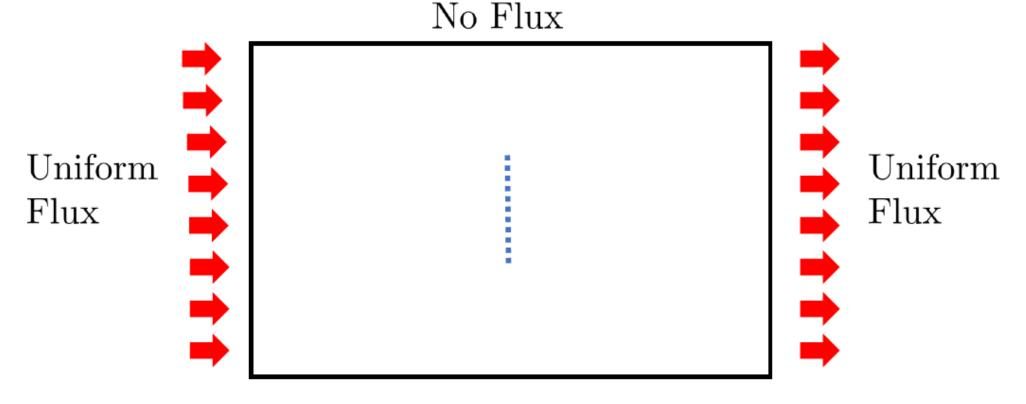


Solution of the "weak G-closure" problem for conductivity

 $\mathbf{z}^+ \mathbf{e}^0$ 

**e**<sup>0</sup>\*

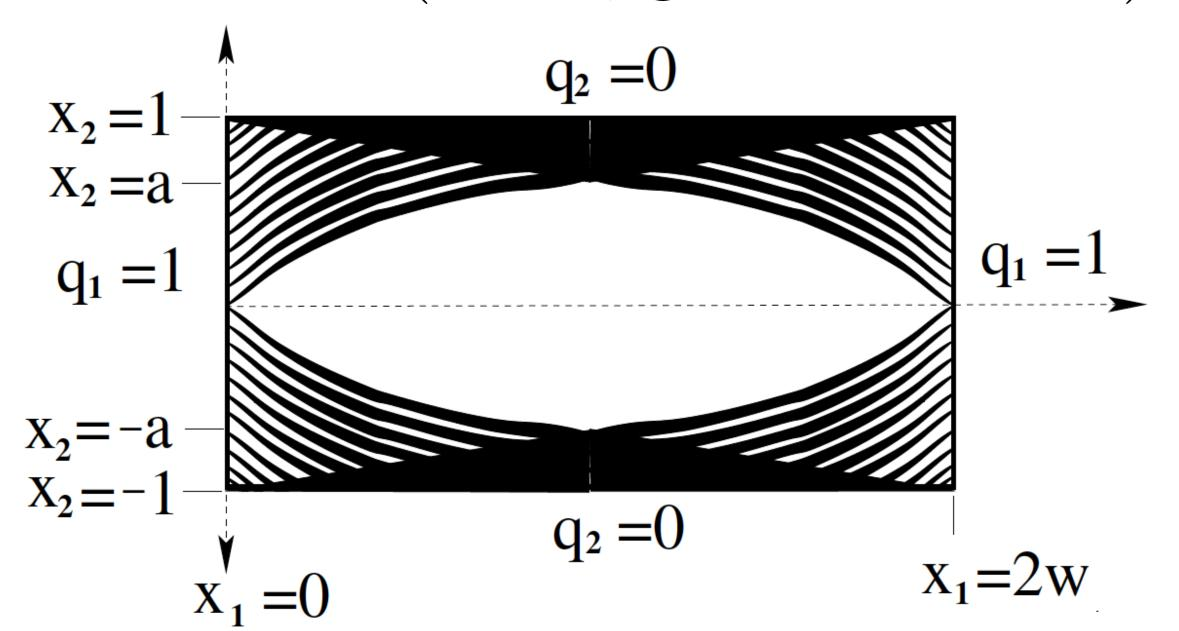
The heat lens problem: Gibiansky, Lurie and Cherkaev (1988) Aim: Shield or concentrate flux in the blue dashed interval



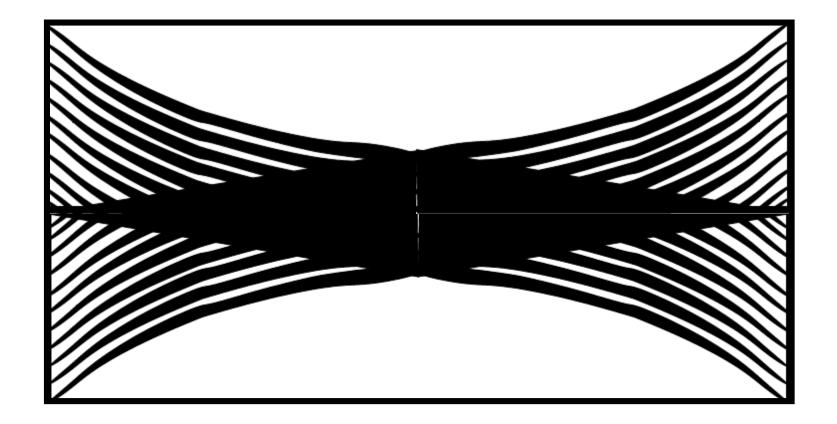
#### No Flux

How does one optimally distribute a poor and good conductor to do this?

## Field Shield: (Black, good conductor)



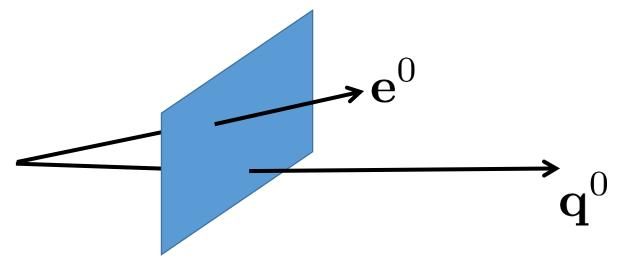
### Field Concentrator:



What if  $k_0 = 0$ ?

 $\mathbf{q}^0 \cdot \mathbf{q}^0 / (f_1 k_1) \leq \mathbf{q}^0 \cdot \mathbf{e}^0$ 

Given  $\mathbf{q}^0$  the weak G-closure provides a linear constraint on  $\mathbf{e}^0$ :




The endpoint of  $e^0$  must lie to the right of the plane.

It is attained for laminate geometries but also wire geometries where the effective tensor takes the form:

$$\mathbf{k}^* = f_1 k_1 \mathbf{a} \otimes \mathbf{a}, \quad \mathbf{a} \cdot \mathbf{a} = 1$$

Makes sense: wires are best for conducting current

### Many Solutions to the shielding problem:



The weak G-closure is still needed if we:

(1) Want to minimize the thermal resistance.

(2) Not use too much of the highly conducting phase (may, e.g., be expensive or heavy).

To solve similar optimization problems for elasticity, can we find the "weak G-Closure" for 3d-elasticity?

At least in the case for 3d printed materials when one phase is void and the other elastically isotropic?

A difficult problem: need to characterize possible (average strain  $\epsilon^0$ , average stress  $\sigma^0$ ) pairs,

Can assume  $\sigma^0$  is diagonal and normalized : 2 parameters Then  $\epsilon^0$  has 6 parameters.

So the "weak G-Closure" is described by a set in an 8-dimensional space, 11 if one includes the volume fraction, and bulk and shear moduli of the initial elastic material.

### Problem:

### $\boldsymbol{\sigma}(\mathbf{x}), \, \boldsymbol{\epsilon}(\mathbf{x})$ periodic,

$$\nabla \cdot \boldsymbol{\sigma} = 0, \quad \boldsymbol{\sigma}(\mathbf{x}) = \mathbf{C}(\mathbf{x})\boldsymbol{\epsilon}(\mathbf{x}), \quad \boldsymbol{\epsilon} = [\nabla \mathbf{u} + (\nabla \mathbf{u})^T]/2.$$
$$\mathbf{C}(\mathbf{x}) = \mathbf{C}_1 \boldsymbol{\chi}(\mathbf{x}) + \mathbf{C}_2 (1 - \boldsymbol{\chi}(\mathbf{x})), \quad \boldsymbol{\sigma}^0 = \langle \boldsymbol{\sigma} \rangle, \quad \boldsymbol{\epsilon}^0 = \langle \boldsymbol{\epsilon} \rangle, \quad f = \langle \boldsymbol{\chi} \rangle$$

Given f what is the range of values the pairs  $(\boldsymbol{\sigma}^0, \boldsymbol{\epsilon}^0)$  take in the limit  $\mathbf{C}_2 \to 0$ as the microgeometry varies  $\chi(\mathbf{x})$  varies over all possible configurations?

Characterizing possible elasticity tensors  $C_*$  of porous media a much HARDER problem as these live in an 18-dimensional space of tensor invariants. If we add the volume fraction and material moduli its a problem in a 21-dimensional space One constraint implied by sharp bounds on the minimum compliance energy:

$$W_f({oldsymbol \sigma}^0) \leq {oldsymbol \sigma}^0: \epsilon^0, \ \ (*)$$

Explicit expression for  $W_f(\boldsymbol{\sigma_0})$  given by Gibiansky and Cherkaev (1987) and Allaire (1994). Note  $W_f(c\mathbf{A}) = c^2 W_f(\mathbf{A})$ 

Our main result is that these optimal bounds on the compliance energy also provide optimal bounds on  $(\epsilon^0, \sigma^0)$ -pairs. Given  $\sigma^0$  they constrain  $\epsilon^0$  to lie on one-side of a hyperplane.

### Explicit Formula for Bound: (can skip)

 $W_f(\sigma^0) = \sigma^0 : \mathbf{C}_1^{-1} \sigma^0 + \frac{f}{2\mu} g(\mathbf{C}_1, \sigma^0), \quad (\text{Using Allaire's notation.})$ 

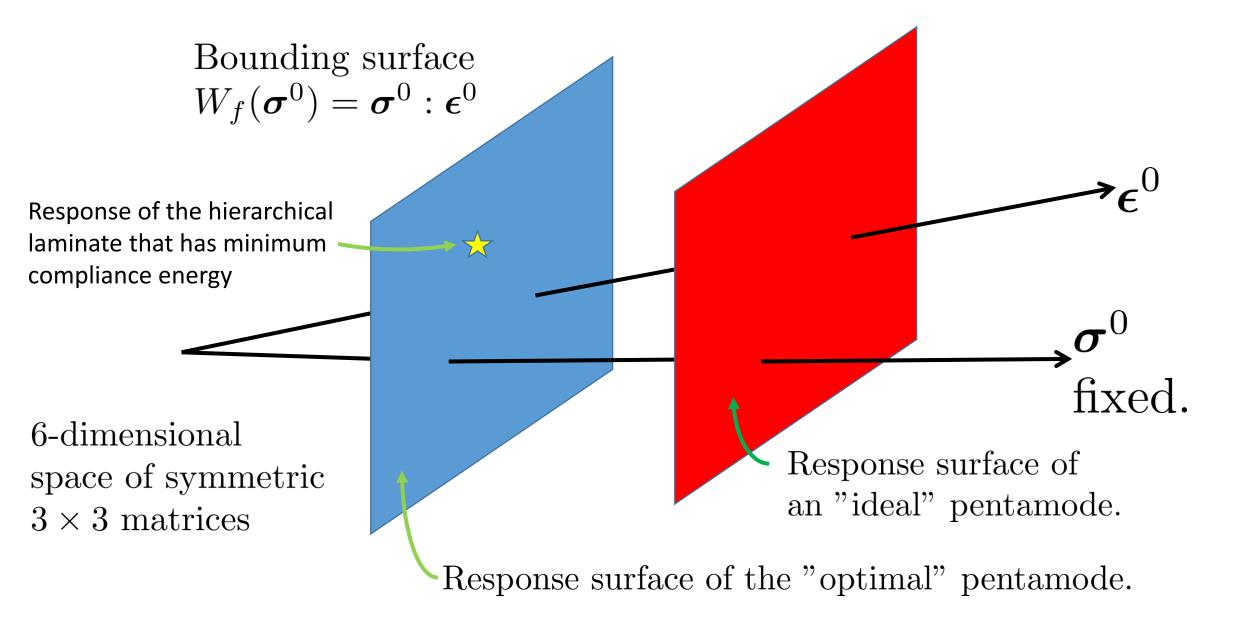
Suppose the stress has eigenvalues  $\sigma_1$ ,  $\sigma_2$  and  $\sigma_3$ . Can assume at most one eigenvalue is negative, and  $\sigma_1 \leq \sigma_2 \leq \sigma_3$ . When all are non-negative, and  $\lambda > 0$ :

$$g(\mathbf{C}, \boldsymbol{\sigma}) = \frac{2\mu + \lambda}{2(2\mu + 3\lambda)} (\sigma_1 + \sigma_2 + \sigma_3)^2 \text{ if } \sigma_3 \leq \sigma_1 + \sigma_2,$$
  
$$= (\sigma_1 + \sigma_2)^2 + \sigma_3^2 - \frac{\lambda}{2\mu + 3\lambda} (\sigma_1 + \sigma_2 + \sigma_3)^2 \text{ if } \sigma_3 \geq \sigma_1 + \sigma_2,$$

while when one eigenvalue, namely  $\sigma_1$ , is negative,

$$g(\mathbf{C}, \boldsymbol{\sigma}) = \frac{2\mu + \lambda}{2(2\mu + 3\lambda)} \left( \sigma_3 + \sigma_2 - \frac{\mu + 2\lambda}{\mu + \lambda} \sigma_1 \right)^2$$
  
if  $\sigma_3 + \sigma_2 \ge \frac{-\mu}{\mu + \lambda} \sigma_1$  and  $\sigma_3 - \sigma_2 \le \frac{-\mu}{\mu + \lambda} \sigma_1$ ,  
$$= (\sigma_3 + \sigma_2)^2 + \sigma_1^2 - \frac{\lambda}{2\mu + 3\lambda} (\sigma_1 + \sigma_2 + \sigma_3)^2 \text{ if } \sigma_3 + \sigma_2 \le \frac{-\mu}{\mu + \lambda} \sigma_1,$$
  
$$= \sigma_1^2 + \sigma_2^2 + \sigma_3^2 - \frac{2\mu}{\mu + \lambda} \sigma_1 \sigma_2 - \frac{\lambda}{2\mu + 3\lambda} (\sigma_1 + \sigma_2 + \sigma_3)^2 \text{ if } \sigma_3 - \sigma_2 \ge \frac{-\mu}{\mu + \lambda} \sigma_1.$$

### The bound: very similar to the conductivity case when $k_2 = 0$ .



The required geometries are pentmodes, materials with elastic tensor

$$\mathbf{C}^* = \alpha \mathbf{A} \otimes \mathbf{A}, \quad \mathbf{A} : \mathbf{A} = 1$$

that are optimal in the sense that

$$\alpha = 1/W_f(\mathbf{A})$$

Given any  $\sigma_0$  and  $\epsilon_0$  so that (\*) holds as an equality, we choose

$$\mathbf{A} = oldsymbol{\sigma}_0 / \sqrt{oldsymbol{\sigma}_0:oldsymbol{\sigma}_0}$$

and then

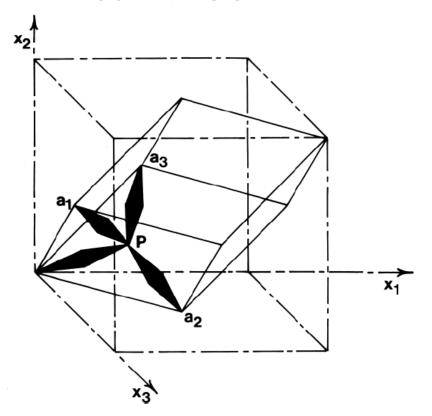
$$\mathbf{C}^* \boldsymbol{\epsilon}_0 = \alpha \boldsymbol{\sigma}_0 W_f(\boldsymbol{\sigma}_0) / (\boldsymbol{\sigma}_0 : \boldsymbol{\sigma}_0) = \alpha \boldsymbol{\sigma}_0 W_f(\mathbf{A}) = \boldsymbol{\sigma}_0$$

as desired.

### What are pentamodes?

New classes of elastic materials (with Cherkaev, 1995)

A three dimensional pentamode material which can support any prescribed loading



Like a fluid it only supports one loading, unlike a fluid that loading may be anisotropic Pentamode structures are a sort of anisotropic inhomogeneous fluid

$$\mathbf{C}(\mathbf{x}) = \mathbf{A}(\mathbf{x}) \otimes \mathbf{A}(\mathbf{x}), \quad \nabla \cdot \mathbf{A} = 0,$$

$$\boldsymbol{\sigma}(\mathbf{x}) = \mathbf{C}(\mathbf{x})\boldsymbol{\epsilon}(\mathbf{x}), \quad \nabla \cdot \boldsymbol{\sigma} = 0, \quad \boldsymbol{\epsilon} = [\nabla \mathbf{u} + (\nabla \mathbf{u})^T]/2$$


have the solution

$$\boldsymbol{\sigma}(\mathbf{x}) = \alpha \mathbf{A}(\mathbf{x})$$


where  $\alpha =$  "a constant" is the analog of pressure, and  $\alpha = \text{Tr}[\mathbf{A}(\mathbf{x})\nabla\mathbf{u}],$ 

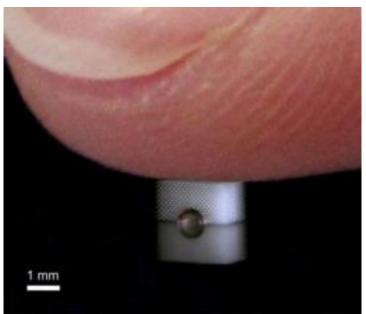
constrains  $\nabla \mathbf{u}$ . Thus  $\mathbf{A}(\mathbf{x})$  is a sort of anisotropic "compressibility"

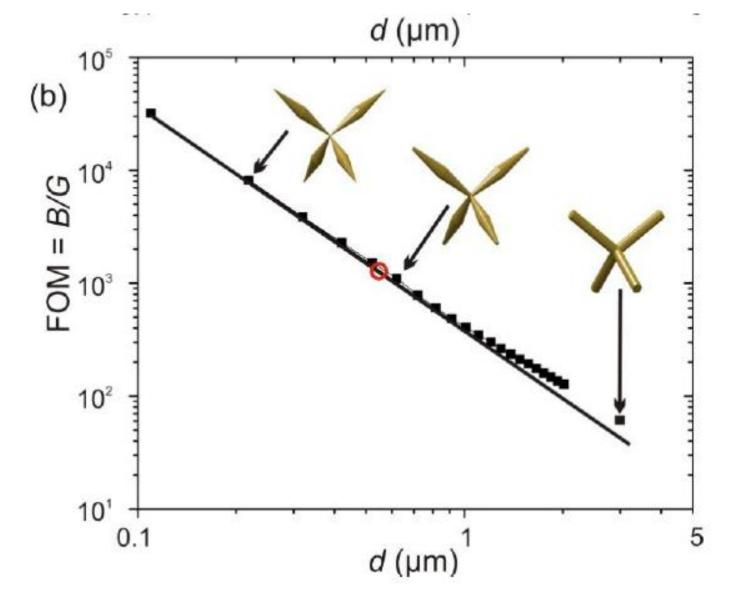
Realization of Kadic et.al. 2012



### Cloak making an object "unfeelable": Buckmann et. al. (2014)



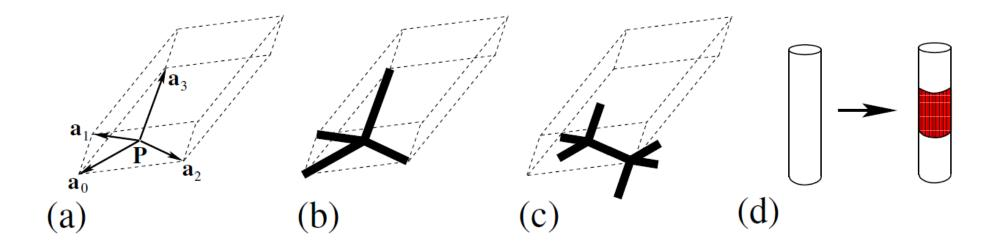





#### Kadic. et.al 2012

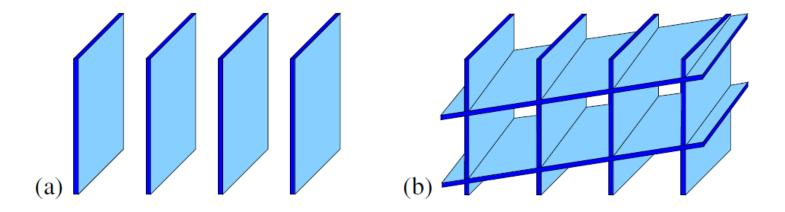
Disadvantage: not only does the shear modulus go to zero as they are made more ideal, but also the bulk modulus goes to zero

### Modifying the pentamodes:





Idea of proof: Insert into the material attaining the energy bounds a thin walled structure with sets of parallel walls:

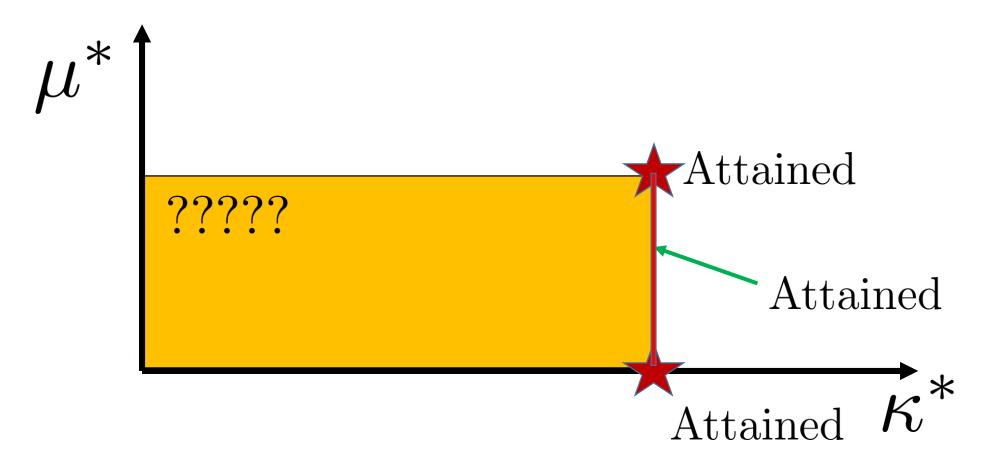


Inside the walls put the appropriate modified pentamode material. Thus we obtain an optimal pentamode attaining the energy bounds. For elastically isotropic materials one has the Hashin-Shtrikman Bounds

$$\begin{aligned} \kappa_* &\geq f_1 \kappa_1 + f_2 \kappa_2 - \frac{f_1 f_2 (\kappa_1 - \kappa_2)^2}{f_2 \kappa_1 + f_1 \kappa_2 + 4\mu_2 / 3}, \\ \mu_* &\geq f_1 \mu_1 + f_2 \mu_2 - \frac{f_1 f_2 (\mu_1 - \mu_2)^2}{f_2 \mu_1 + f_1 \mu_2 + \mu_2 (9\kappa_2 + 8\mu_2) / [6(\kappa_2 + 2\mu_2)]} \\ \kappa_* &\leq f_1 \kappa_1 + f_2 \kappa_2 - \frac{f_1 f_2 (\kappa_1 - \kappa_2)^2}{f_2 \kappa_1 + f_1 \kappa_2 + 4\mu_1 / 3}, \\ \mu_* &\leq f_1 \mu_1 + f_2 \mu_2 - \frac{f_1 f_2 (\mu_1 - \mu_2)^2}{f_2 \mu_1 + f_1 \mu_2 + \mu_1 (9\kappa_1 + 8\mu_1) / [6(\kappa_1 + 2\mu_1)]} \end{aligned}$$

The optimal pentamode supporting hydrostatic stress  $\sigma^0 = \mathbf{I}$ , is a material that for fixed  $f_1 = 1 - f_2$  in the limit  $\kappa_2, \mu_2 \to 0$  attains the bulk modulus upper bound, yet has zero shear modulus,  $\mu_* = 0$ .

Hashin-Shtrikman bounding box when one phase is void, and the volume fraction is prescribed



See also Ostanin, Ovchinnikov, Tozoni, and Zorin (results in 2d) https://doi.org/10.1016/j.jmps.2018.05.018

We can go much further and go a long way to completely characterizing the G-closure of 3d (and 2d) printed materials.

Joint work with Marc Briane and Davit Harutyunyan

Thank You!

### **References:**

- (1) Near optimal pentamodes as a tool for guiding stress while minimizing compliance in 3d-printed materials: a complete solution to the weak G-closure problem for 3dprinted materials (with M.Camar-Eddine), J. Mech. Phys. Solids. 114, 194-208 DOI: 10.1016/j.jmps.2018.02.003 (2018).
- (2) On the possible effective elasticity tensors of 2-dimensional and 3-dimensional printed materials (with M. Briane and D. Harutyunyan), Mathematics and Mechanics of Complex Systems 5, 41-94, DOI: 10.2140/memocs.2017.5.41 (2017).
- (3) Towards a complete characterization of the effective elasticity tensors of mixtures of an elastic phase and an almost rigid phase (with M. Briane and D. Harutyunyan), Mathematics and Mechanics of Complex Systems 5, 95-113, DOI: 10.2140/memocs.2017.5.95 (2017).

-xtending areas losites lence Graeme W. Milton Edited By

> MILTON & PATTON

Extending the Theory of Composites to Other Areas of Science Edited By Graeme W. Milton



Chapters coauthored with:

Maxence Cassier Ornella Mattei Moti Milgrom Aaron Welters

#### Available on my website

http://www.math.utah.edu/~milton/

Only \$80.